Discovering the Wonders of the Natural World: A Collector's Guide to Understanding and Preserving Our Planet's Treasures

The natural world is filled with an incredible array of wonders, from the smallest microorganisms to the largest whales. Collecting and understanding these wonders can be a fascinating and rewarding hobby, but it's important to do so in a way that is respectful of the environment and the creatures that inhabit it.



Cabinet of Curiosities: Collecting and Understanding the Wonders of the Natural World by Gordon Grice

★ ★ ★ ★ ★ 4.5 out of 5 Language : English : 61174 KB File size Text-to-Speech : Enabled Enhanced typesetting: Enabled Word Wise : Enabled Print length : 199 pages : Enabled Lending Screen Reader : Supported



What is Nature Collecting?

Nature collecting is the act of gathering and preserving natural objects, such as rocks, minerals, plants, insects, and animals. Collectors may be interested in these objects for their beauty, scientific value, or historical significance.

Nature collecting has a long history, dating back to the ancient Greeks and Romans. In the 18th and 19th centuries, natural history museums were established around the world, and collecting became a popular way to learn about the natural world.

How to Collect Nature Specimens Responsibly

If you're interested in starting a nature collection, it's important to do so in a way that is ethical and sustainable. Here are a few tips:

- Respect the environment. Don't collect from areas where it is prohibited or where your actions could damage the ecosystem.
- Collect only what you need. Don't take more specimens than you can use or store properly.
- Handle specimens carefully. Use proper tools and techniques to avoid damaging the specimens.
- Identify your specimens correctly. Use field guides or other resources to identify the specimens you collect.
- Store your specimens properly. Specimens should be stored in a dry, cool, and dark place to prevent deterioration.
- Share your knowledge. Share your collection with others and help to educate them about the natural world.

What to Collect

There are many different types of natural objects that you can collect, including:

- Rocks and minerals. Rocks and minerals are beautiful and diverse, and they can tell us a lot about the history of the Earth.
- Plants. Plants are an important part of the ecosystem, and they can be beautiful and fascinating to collect.
- Insects. Insects are the most diverse group of animals on the planet, and they can be very interesting to collect.
- Animals. Animals can be collected for their beauty, their scientific value, or their historical significance.


How to Use Your Collection

Once you have a collection of natural objects, there are many ways to use it. You can:

- Study them. You can use your collection to learn about the natural world.
- Display them. You can display your collection in your home or office.
- Share them. You can share your collection with others and help to educate them about the natural world.


Collecting and understanding the wonders of the natural world can be a fascinating and rewarding hobby. By collecting responsibly and using your collection to learn and educate, you can help to preserve the natural world for generations to come.

Cabinet of Curiosities: Collecting and Understanding the Wonders of the Natural World by Gordon Grice




Language : English
File size : 61174 KB
Text-to-Speech : Enabled
Enhanced typesetting : Enabled
Word Wise : Enabled
Print length : 199 pages
Lending : Enabled
Screen Reader : Supported





Blacktop Wasteland: A Novel S A Cosby

In the vast literary landscape of post-apocalyptic fiction, there are few novels that capture the desolate essence of a world ravaged by disaster as vividly as "Blacktop...



Ovid's Metamorphoses: An Ancient Epic of Transformation and Myth

Ovid's Metamorphoses is an epic poem written by the Roman poet Ovid in the 1st century CE. It is a masterpiece of Latin literature, renowned for its imaginative...